## **Country: Solomon Islands**

## Part 1: Recent climate

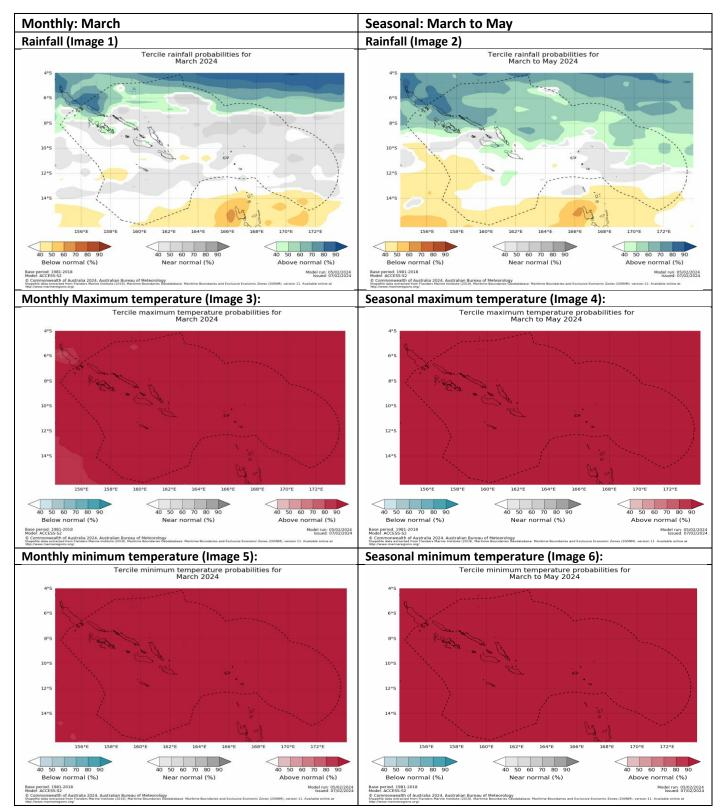
# TABLE 1: Monthly Rainfall

	Nov-2023	Dec-2023	Jan-2024				
Station (include data period)			Total (mm)	33%tile	67%tile	Median	Rank
	Total (mm)	Total (mm)	Rainfall (mm)				Nalix
Auki (1962-2024)	467.0	349.5	726.5	294.1	428.2	348.1	60/63
Henderson (1975-2024)	422.2	373.3	451.8	185.4	268.3	216.8	46/50
Honiara (1954-2024)	465.7	304.4	629.3	194.2	300.4	253.0	59/68
Kirakira (1965-2024)	483.0	582.6	540.6	240.5	423.5	321.7	50/57
Lata (1975-2024)	527.1	233.5	560.2	344.2	472.0	378.7	40/50
Munda (1962-2024)	294.7	348.4	479.7	285.6	416.5	360.8	45/63
Taro (1975-2024)	269.5	213.5	443.2	209.5	276.9	238.9	46/47

# TABLE 2: Three-month Total Rainfall for November 2023 to January 2024

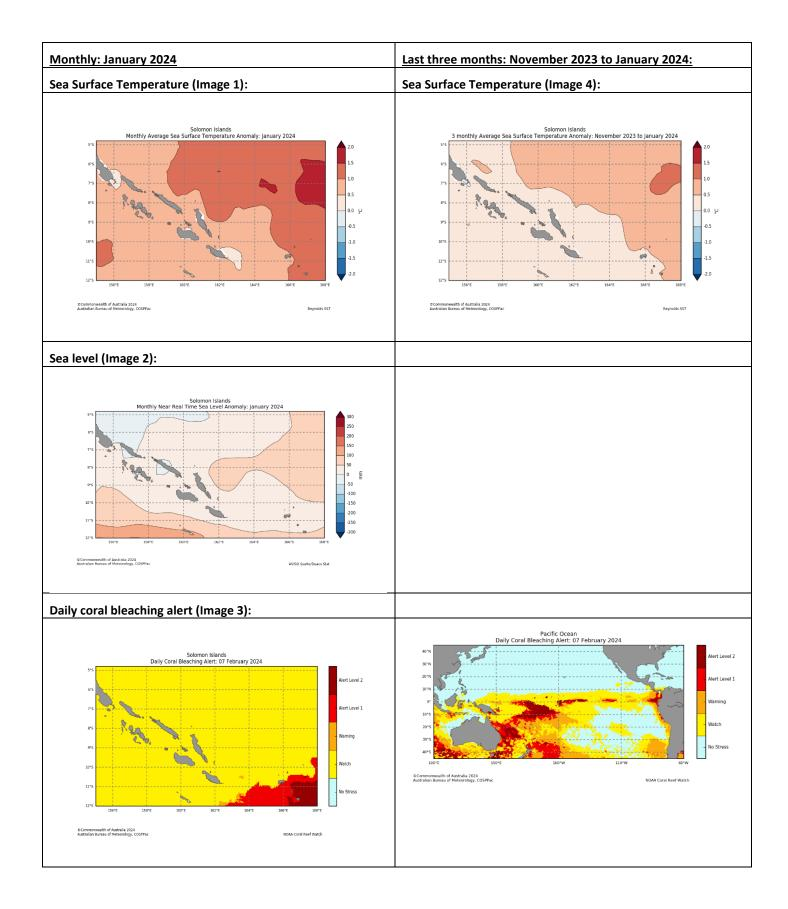
Station	Three-	month Total	33%tile	67%tile	Median	Rank
Auki (1962-2024)	1543.0	Above normal	777.9	995.4	879.0	60/60
Henderson (1975-2024)	1247.3	Above normal	466.1	738.7	597.2	46/49
Honiara (1954-2024)	1399.4	Above normal	511.9	725.1	593.2	59/66
Kirakira (1965-2024)	1606.2	Above normal	715.1	949.5	834.0	54/55
Lata (1975-2024)	1320.8	Above normal	1045.0	1302.7	1122.0	34/49
Munda (1962-2024)	1122.8	Above normal	816.2	1024.0	864.8	51/62
Taro (1975-2024)	926.2	Above normal	638.6	779.9	711.0	37/43

## Part 1i. Monthly and Seasonal Outlooks for March and March to May 2024

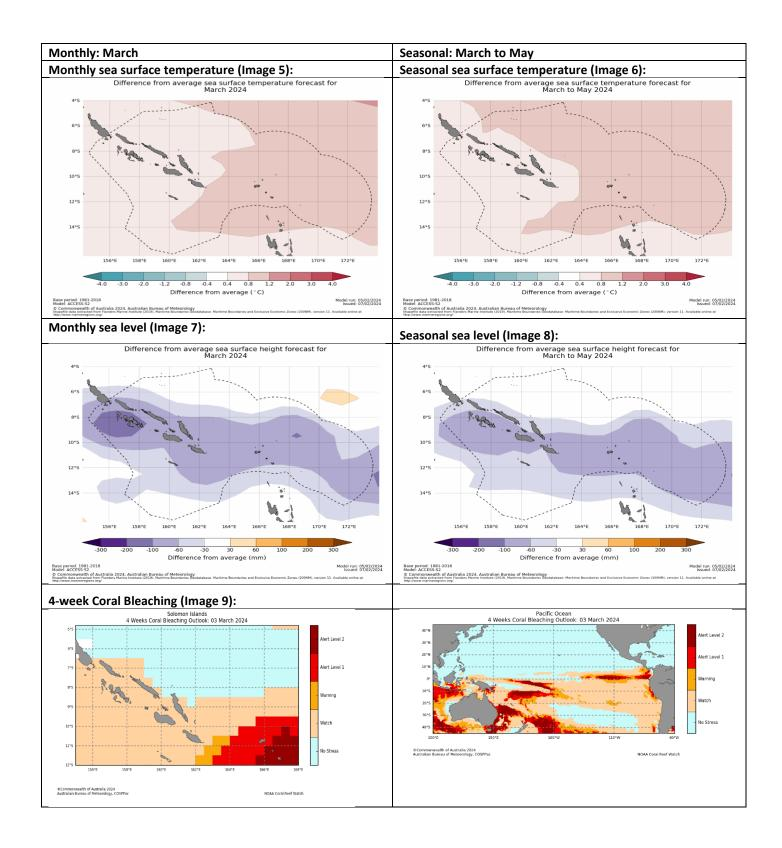


### Part 2: Recent Ocean Observation

#### Monthly/Three months: January 2024 and November 2023 to January 2024



# Part 2i. Monthly and Seasonal Outlooks for March and March to May 2024



### **Summary Statement**

#### Monthly and last three months: January 2024/November 2023 to January 2024 statement

#### Monthly rainfall: January 2024

January rainfall was above normal across the country. Taro, Auki and Henderson posted their second, fourth and fifth highest January rainfall on record.

#### Three months rainfall: November 2023 to January 2024

Rainfall was above normal across the country. It was very wet over the country where Auki posted a record-high total, while Kirakira and Henderson had their second and fourth highest November to January rainfall.

### Part 1i. Monthly and Seasonal Outlooks for March and March to May 2024

#### Monthly /Seasonal rainfall and temperature Outlook statements

March rainfall is likely to be near-normal over the central and eastern regions, except for the western region which is likely to be above-normal.

March to May rainfall is likely to be above-normal over most parts of the central and western regions, except for the eastern region which is likely to be near-normal over the outer islands and climatology elsewhere.

### Part 2: Recent Ocean summary statement

#### Monthly and last three months: January 2024/November 2023 to January 2024

Ocean temperatures in January were utmost 1.0°C above normal.

Averaged over November to January ocean temperatures were near-normal.

January sea levels around the Solomon Islands' main islands were near-normal.

Coral bleaching alert is on 'Warning' for all waters around the country.

## Part 2i. Monthly and Seasonal Outlooks for March and March to May 2024

#### **Ocean Variable statement**

March and averaged March to May 2024 Ocean temperatures around Solomon Islands are predicted to be 0.4 to 1.2 °C above normal.

March and the averaged March to May 2024 Sea levels around Solomon Islands are forecast to be 30 mm to 200 mm below-normal.

Coral bleaching outlook predicts 'Watch Level' for most of the main islands.

#### IN BRIEF for Teleconference

- Rainfall was above normal over the country for January and November to January.
- The rainfall outlook generally indicates near-normal is most likely in March but above-normal for total rainfall over March to May.
- SSTs were above normal for January and near normal November to January. The outlook predicts above normal SSTS for the next one and three months.

• Sea-surface heights (SSH) were near-normal in January. The outlook predicts below normal for March and March to May.

Product	Date: January 2023	Stakeholder	Total Number of Participants	Number of males	Number of females	Comments (If there are comments from you Stakeholders)
Climate Bulletin		Red Cross, NDMO, Ministry of Agriculture,SIBC, Hydrology, Solomon star, Paoa FM, World Vision, Glodridge Mining, Ministry of Mines and Energy, MEHRD, Forestry, Ministry of Health, Solomon Water, MECDM, Live and Learn, Tourism, Maritime Service, People with Disability, MID, Ministry of Fisheries, Sol Tuna Ltd, UN Women, Council of Women, Community Representatives	58	46	12	
EAR Watch		Red Cross, NDMO, Ministry of Agriculture, SIBC, Hydrology, Solomon star, Paoa FM, World Vision, Goodridge Mining, Ministry of Mines and Energy, MEHRD, Forestry, Ministry of Health, Solomon Water, MECDM, Live and Learn, Tourism, Maritime Service, People with Disability, MID, Ministry of Fisheries, UN Women, Council of Women	53	39	14	
Ocean Bulletin		Red Cross, NDMO, Ministry of Agriculture, SIBC, Hydrology, Solomon star, Paoa FM, World Vision, Goodridge Mining, Ministry of Mines and Energy, MEHRD	14	9	5	
		Total	125	94	31	