16TH SESSION OF THE PACIFIC ISLANDS CLIMATE OUTLOOK FORUM PICNE-16

23 APRIL, 2025 **ONLINE: ZOOM**





















LOOKING BACK AT THE 2024 – 2025 SOUTH Pacific tropical cyclone season

Dr. Nicolas Fauchereau Principal Scientist, Climate & Analytics National Institute for Water and Atmospheric research (NIWA)















Outline

The 2024 – 2025 TC season outlooks

• The 2024 – 2025 TC season so far

Summary •







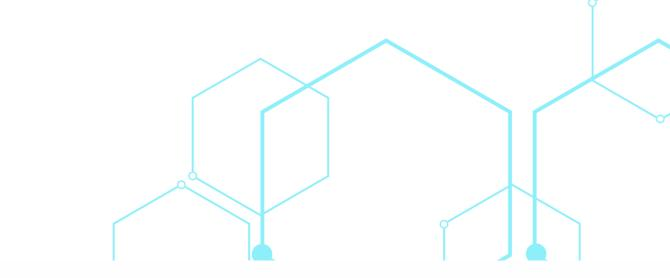






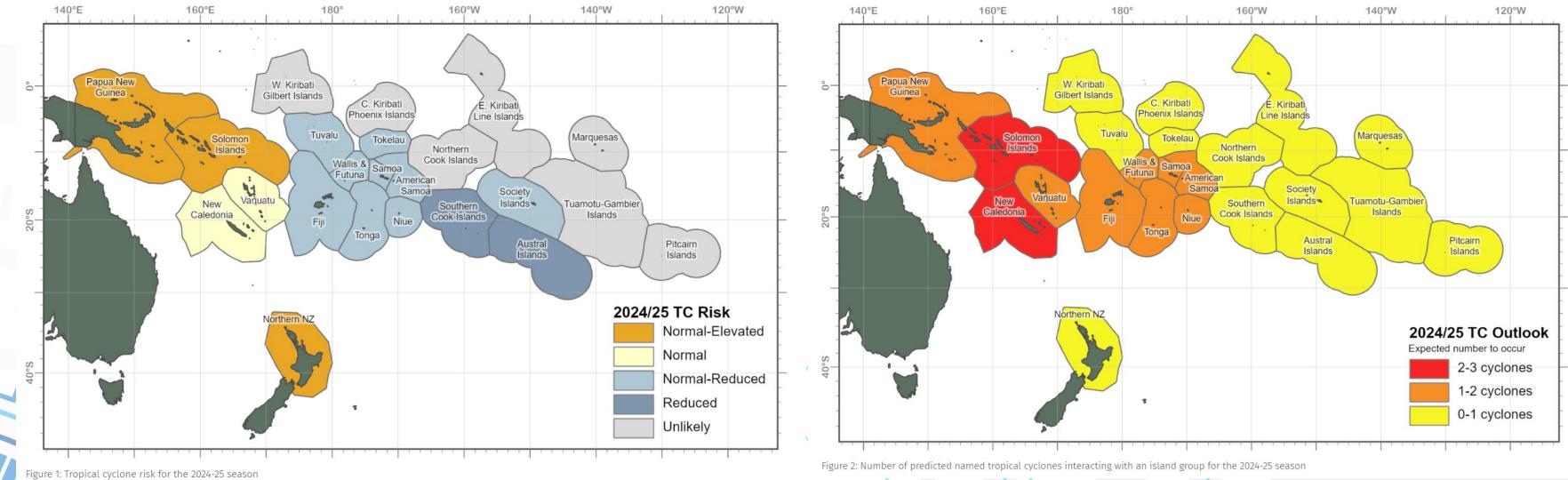








The **Southwest Pacific tropical cyclone outlook** issued by New Zealand's National Institute of Water and Atmospheric Research (NIWA) in conjunction with MetService and Pacific meteorological services was issued on 9 October 2024



Overall, normal to below normal TC activity 6 to 10 named storms (vs ~ 9 per season for the long-term average)

Source: Southwest Pacific Tropical Cyclone Outlook - October 2024 | NIWA

TC outlook discussions at the Pacific Islands Climate Outlook Forum (PICOF)

14-15 October 2024

Presentation by Simon McGree (BoM)

https://www.pacificmet.net/sites/default/files/inline-files/documents/PICOF-15%20Session%204iii%20tropical%20cyclones.pdf

Summary

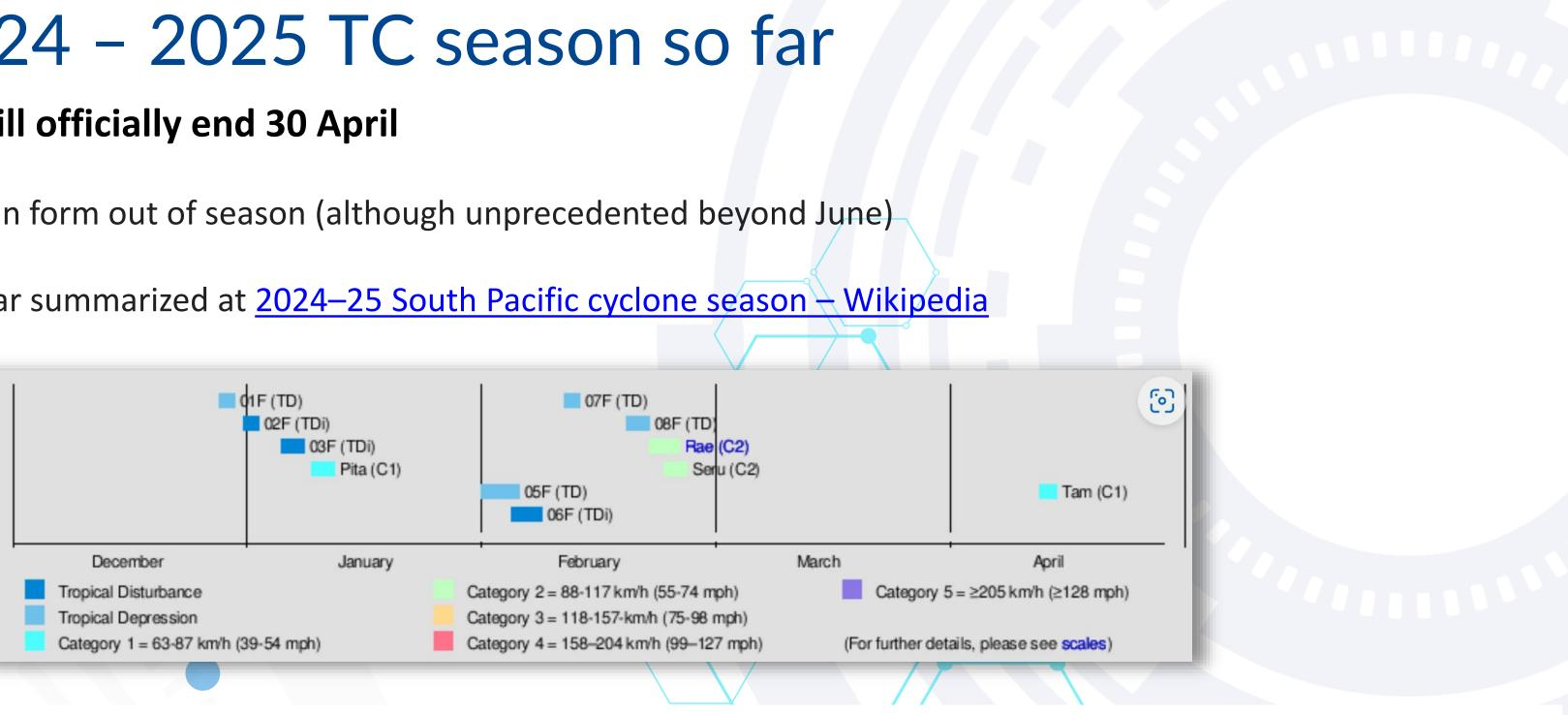
- The official 2024/25 Southwest Pacific tropical cyclone (TC) season begins on 1 November 2024 and will continue until 30 April 2025. TCs have occurred out-of-season in the months of May, June and October;
- TCs are categorised in strength from 1 to 5, with 5 being most intense. TCs that reach category 3 or higher are classified as severe;
- For the coming season normal or above normal TC activity is likely west of and including Vanuatu. East of Vanuatu, normal to below normal TC activity is likely.
- Since the 1981/82 TC season there has been a significant decline in the total numbers of TCs east of Cape York, northern Australia. In the early 1980s the average number of TCs per season was 11. In recent years this has declined to about 7 per season. The average number of severe TCs has declined as well from about 6 per season in the early 1980s to about 3 per season in recent years. These trends are likely to be the better predictor of TC occurrence in the coming season;
- Monitoring multi-week weekly TC outlooks through the season is highly recommended as well as monitoring daily weather forecasts when the chance of TC occurrence is higher than normal;
- It does not take a direct hit or severe TC to cause considerable damage or life-threatening weather. When dangerous weather is • forecast, please heed the advice of your local meteorological service, civil deference, or disaster management office.

The 2024 – 2025 TC season so far

TC season will officially end 30 April

However TC can form out of season (although unprecedented beyond June)

TC season so far summarized at 2024–25 South Pacific cyclone season – Wikipedia



Season started abnormally late (Tropical Depression 01F formed in late December)

First named storm was **Pita** (Cat 1), on 9 January

```
22 February, TC Rae (Cat 2)
25 February TC Seru (Cat 2)
14 April, TC Tam (Cat 1)
```

Tropical Cyclone Rae



Cyclone Rae at peak intensity southeast of Fiji on 24 February Meteorological history Formed 22 February 2025 Dissipated 26 February 2025 Category 2 tropical cyclone 10-minute sustained (FMS) Highest winds 110 km/h (70 mph)

Lowest pressure 975 hPa (mbar); 28.79 inHg

Category 2-equivalent tropical cyclone

1-minute sustained (SSHWS/JTWC)

Highest winds 165 km/h (105 mph)

Lowest pressure 961 hPa (mbar); 28.38 inHg

Overall effects

None

Tonga

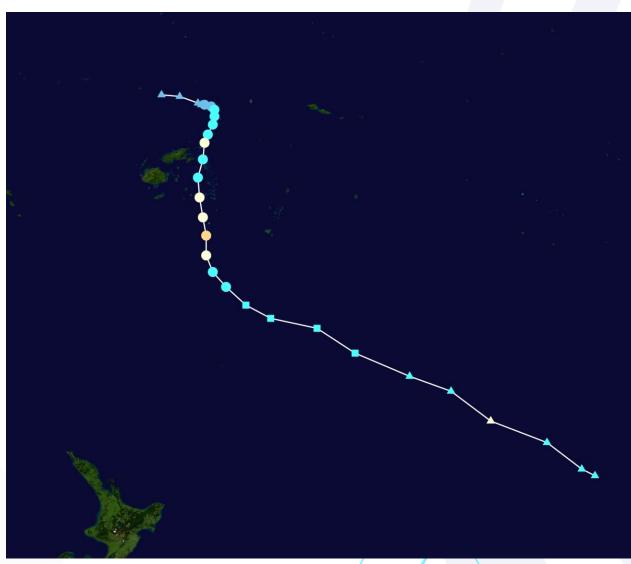
Fatalities

Damage

Areas affected

Unknown Fiji, Wallis and Futuna,

TC Rae (Category 2)



TC Rae caused damage in Fiji (Vanua uprooted trees, ...



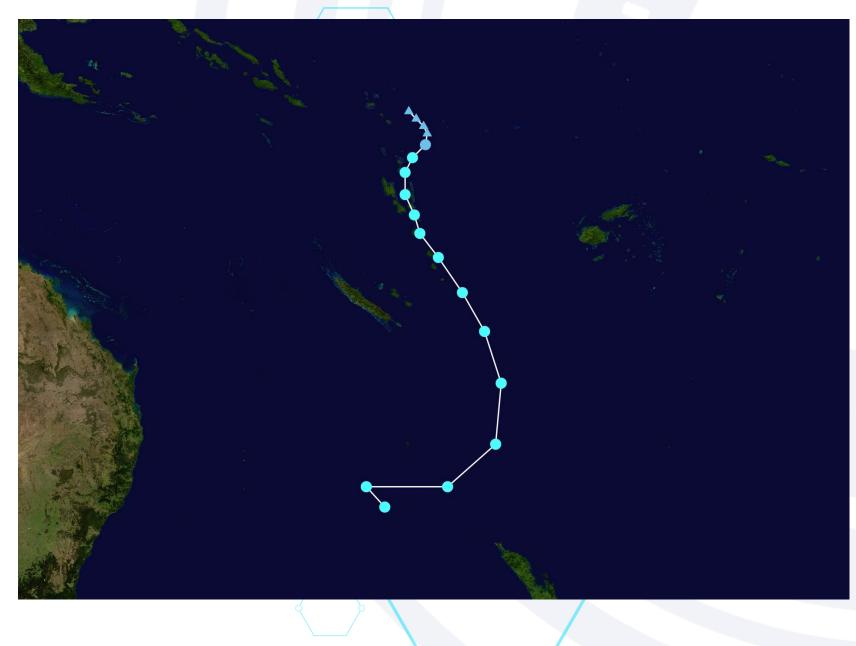
TC Rae caused damage in Fiji (Vanua Levu, Vanua Balavu) from flooding,

TC **Tam** was named on **14th April** by the Fiji Meteorological Service. It transitioned into a deep subtropical cyclone on the 16th April and caused severe weather conditions in northern New Zealand

5 deaths caused by hazardous coastal conditions in NSW



TC Tam (Category 1)



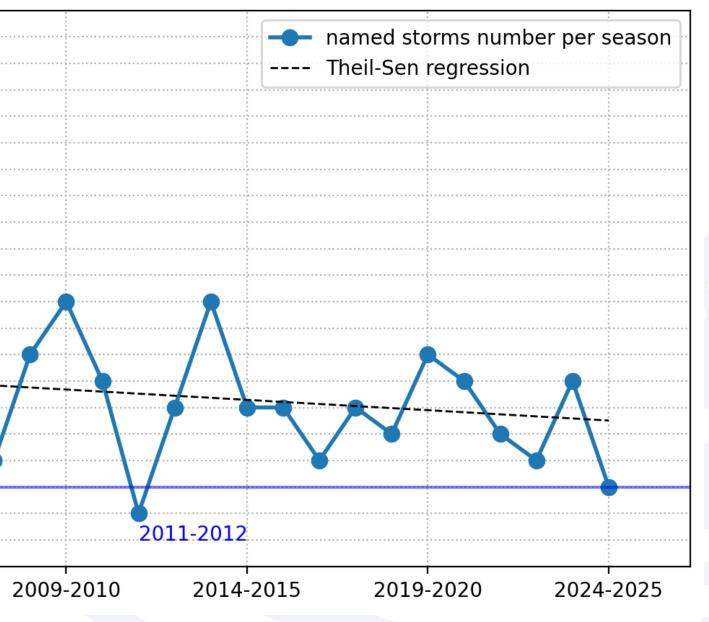
.....

• With only a week to go, the 2024 – 2025 TC season is likely to be classified as remarkably inactive

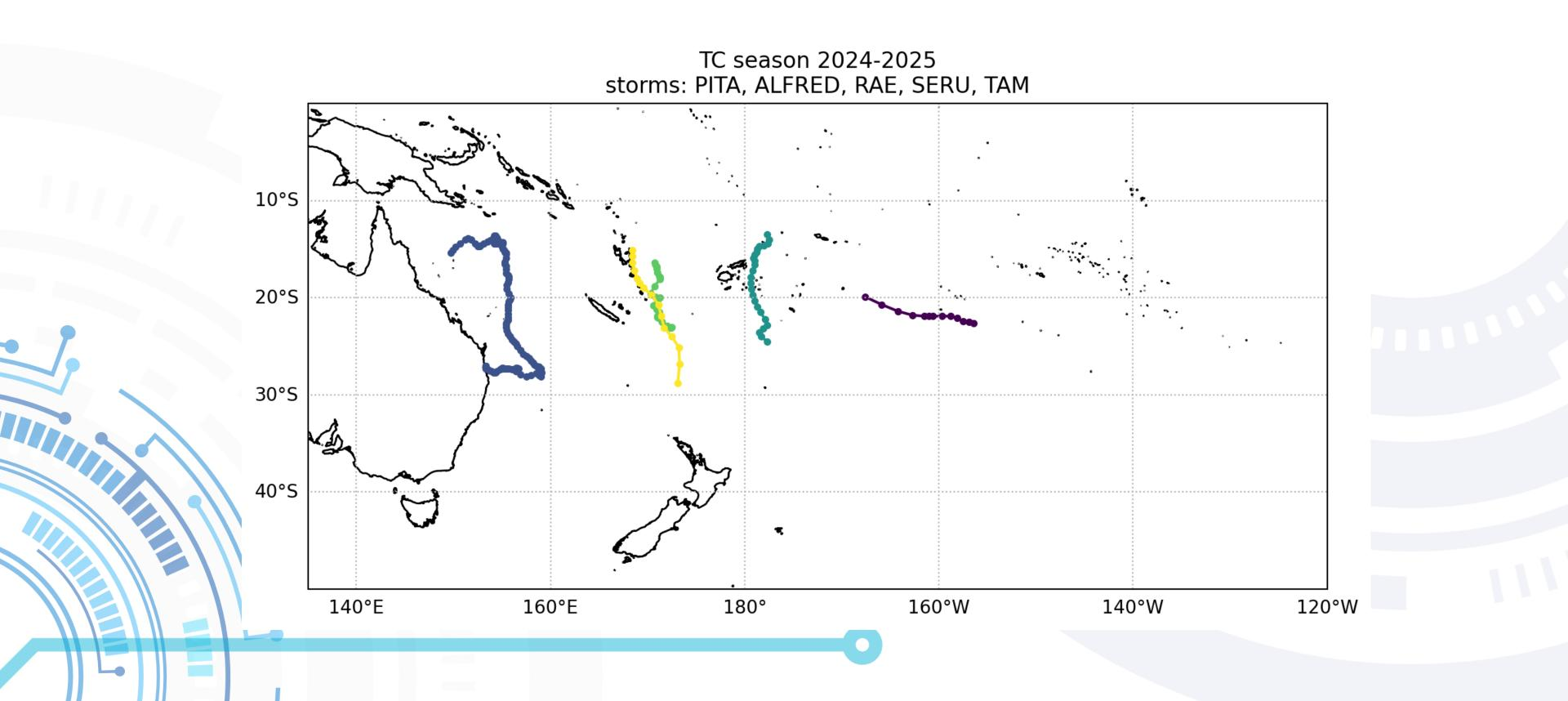
number of named storms 1997-1998 22 21 20 19 18 17 16 15 14 13 12 11 10 9 8 6 5 1994-1995 1990-1991 3 2 1979-1980 1984-1985 1989-1990 1994-1995 1999-2000 2004-2005

* **NOTE**: IBTRACS SP basin includes the Coral Sea, named storms include TC Alfred

IBTRACS South Pacific Basin, 1979-1980 to 2024-2025



• With only a few weeks to go, the 2024 – 2025 TC season is likely to be classified as remarkably inactive



Summary

- With only a few weeks to go, the 2024 2025 TC season is likely to be classified as remarkably inactive
- Only **11 disturbances overall**, and **5 named storms** (*Alfred*, Pita, Rae, Seru, Tam) •
- Impacts include TC Rae affected Fiji, causing significant flooding, and 5 deaths by drowning in **NSW** caused by TC **Tam**
- Lower than normal TC activity in the central Pacific tends to be associated with La Nina conditions
- The current TC season is therefore consistent with this pattern
- Indications for below normal TC activity were given in the TC outlooks issued early October 2024











HANK YUU nicolas.fauchereau@niwa.co.nz

















